CIN: L24241MH1988PLC097781

Dated: February 12, 2021

То,	То,
BSE Limited	National Stock Exchange of India Limited
P. J. Towers, Dalal Street, Fort	Exchange Plaza, Bandra - Kurla Complex,
Mumbai – 400 001	Bandra (East), Mumbai-400 051
Ref.: BSE Scrip Code No. "500164"	Ref.: "GODREJIND"
	Deht Segment NSE:

Debt Segment NSE: NCD- GIL23 - ISIN: INE233A08022 NCD- GIL24 - ISIN: INE233A08030

## Sub.: Outcome of the Board Meeting

Pursuant to Regulations 30, 33 and 52 of the Securities and Exchange Board of India (Listing Obligations and Disclosure Requirements) Regulations, 2015 ("Listing Regulations") read with Schedule III to the Listing Regulations, this is to inform you that the Board of Directors of the Company, at its Meeting held today, i.e., on Friday, February 12, 2021 (which commenced at 3.00 p.m. and concluded at 4.50 p.m.), *inter alia*, has approved the following:

# (i) Granted approval for engaging in financial services business

The Company is looking at expanding and diversifying its business activities. It believes that there is a strong potential for housing finance business and non-banking finance business in our country. Godrej Housing Finance Limited ("GHFL"), a company owned by the Godrej Family through Anamudi Real Estates LLP ("Anamudi"), has recently obtained a license to operate as a Housing Finance Company. To pursue the opportunity in housing finance business, the Board of Directors of the Company has approved the proposal of acquiring shares of GHFL from Anamudi, subject to the approval of the Reserve Bank of India.

Keeping in mind the commercial and regulatory considerations, it is also proposed that part of the non-retail lending opportunities could be pursued through another subsidiary of the Company, i.e., Ensemble Holdings and Finance Limited ("EHFL"), a non-banking finance company registered with the Reserve Bank of India.

From structuring flexibility and value consolidation perspective, it is proposed that GHFL and EHFL would be held through an intermediary subsidiary of the Company. It is proposed to acquire the shares of Pyxis Holdings Private Limited (Pyxis) from Anamudi.

Accordingly, the Board of Directors of the Company, has approved acquiring 95% stake in GHFL through a subsidiary of the Company, i.e., Pyxis, subject to the approval of the Reserve Bank of



CIN: L24241MH1988PLC097781

India. The Board has approved the acquisition of and further investment in Pyxis. The Investment in Pyxis is subject to approval of the Shareholders of the Company. Pyxis will acquire shares of GHFL and EHFL subject to the approval of the Reserve bank of India.

Attached is the disclosure "Annexure A1" and "Annexure A2" in terms of Regulation 30 of the Listing Regulations read with Para A of Part A of Schedule III to the Listing Regulations and the SEBI Circular No. CIR/CFD/CMD/4/2015 dated September 9, 2015, in relation to the said acquisition.

# (ii) Approval of Unaudited Financial Results (Standalone and Consolidated) of the Company for the Quarter and Nine Months ended December 31, 2020

Upon recommendation of the Audit Committee, the Board of Directors has approved the Unaudited Financial Results (Standalone & Consolidated) as per Indian Accounting Standards (IND AS) for the Quarter and Nine Months ended December 31, 2020 (enclosed herewith).

The Board of Directors took note of the Limited Review Report of the Statutory Auditors on the Unaudited Financial Results (Standalone & Consolidated) for the Quarter and Nine Months ended December 31, 2020 (enclosed herewith).

The Limited Review Report of the Statutory Auditors is with unmodified opinion with respect to the Unaudited Financial Results (Standalone and Consolidated) of the Company for the Quarter and Nine Months ended December 31, 2020.

# (iii) Approved raising of funds by way of issuance of Unsecured Non-Convertible Debentures / Bonds/ Other Instruments aggregating to Rs. 1,500 Crore

The Board of Directors have approved raising of funds by way of issuance of Unsecured Non-Convertible Debentures (NCDs) / Bonds / Other Instruments, listed and / or unlisted, on private placement basis aggregating to an amount not exceeding Rs. 1,500 Crore (Rupees One Thousand Five Hundred Crore), in one or more tranches, during a year from the date of the approval by Shareholders.

The Board of Directors has authorized the Management Committee of the Board of Directors to determine the detailed terms and conditions of the issue and take all necessary steps, incidental, consequential, relevant or ancillary thereof in connection with the proposed issue.



CIN: L24241MH1988PLC097781

# (iv) Approval granted for increase in borrowing powers of the Company pursuant to provisions of Section 180(1)(c) of the Companies Act, 2013

In terms of the provisions of Section 180(1)(c) of the Companies Act, 2013 and the Rules framed thereunder ("the Act"), the Board of Directors have approved increase in borrowing powers of the Company from Rs.2,000 Crore (Rupees Two Thousand Crore) to Rs.4,500 Crore (Rupees Four Thousand Five Hundred Crore), notwithstanding that the aggregate of the borrowings so far made in / or to be made, in terms of the already sanctioned limits, exceeds the limits / will exceed the limits laid down by the Act, subject to approval of the Shareholders of the Company.

# (v) Approved issue of Postal Ballot notice dated February 12, 2021

Pursuant to provisions of Section 110 of the Companies Act, 2013, the Board considered and approved the Notice for obtaining approval of the Shareholders for, *inter alia*, matters mentioned herein above in point no. (i), (iii) and (iv), through the means of Postal Ballot.

Further, the Board of Directors has fixed the cut-off date for the purpose of determining the eligibility of Shareholders for voting on the resolution(s) proposed to be passed through Postal Ballot as **Friday, February 12, 2021**.

# (vi) Resignation of Independent Director

We wish to inform that Mr. Keki Elavia (DIN: 00003940) has stepped down from the position of the "Non-Executive Independent Director" of the Company with effect from close of business hours on February 11, 2021. The Board of Directors have taken note of his resignation and appreciates his valuable contribution and support during his term as the Director of the Company.

Further, please see below requisite disclosure as per Regulation 30 read with Para A of Part A of Schedule III to the Listing Regulations:

Sr. No.	Disclosure Requirement Details							
1	Reason for Change viz. appointment, resignation, removal, death or otherwise	Resignation due personal reasons. Mr. Keki Elavia was re-appointed as the Independent Director of the Company for his second term with effect from August 9, 2019. He has given his resignation from the position of the Independent Director of the Company with effect from close of business hours on February 11, 2021.						



CIN: L24241MH1988PLC097781

2	Date of Appointment /	February 11, 2021
	Cessation (as applicable)	
	&	
	term of Appointment	

Further, the Company has received confirmation from Mr. Keki Elavia that there are no material reasons for his resignation other than those mentioned in his resignation letter dated February 11, 2021. The said confirmation received is enclosed herewith as "Annexure B".

Thanking you,

Yours sincerely,

For Godrej Industries Limited

Tejal Jariwala Company Secretary & Compliance Officer (FCS 9817)

Encl.: A/a



CIN: L24241MH1988PLC097781

## Annexure A1

Details of Acquisition (including agreement to acquire)

Sr. No.	Particulars	Details
(a)	Name of the target entity, details in brief such as size, turnover, etc.	Pyxis Holdings Private Limited ("Pyxis"), a subsidiary of Anamudi Real Estates LLP ("Anamudi"). Anamudi holds 51.16% in Pyxis. Going forward it is proposed to increase stake of the Company in Pyxis to 81.25%.
(b)	Whether the acquisition would fall within related party transaction(s) and whether the promoter/ promoter group/ group companies have any interest in the entity being acquired? If yes, nature of interest and details thereof and whether the same is done at "arms length"	The transaction is with a related party. Pyxis is a subsidiary of Anamudi. All the partners of Anamudi are a part of the Promoter / Promoter Group of the Company. The transaction is at arm's length.
(c)	Industry to which the entity being acquired belongs	Investment Holding Company. It is yet to commence its operations.
(d)	Objects and effects of acquisition (including but not limited to, disclosure of reasons for acquisition of target entity, if its business is outside the main line of business of the listed entity)	Pyxis will be a holding company for Godrej Housing Finance Limited and Ensemble Holdings and Finance Limited. [Refer Annexure A2]
(e)	Brief details of any governmental or regulatory approvals required for the acquisition	The proposed acquisition will be subject to the approval of the Shareholders for an increase in the limit for making investment u/s 186 of the Companies Act, 2013.
(f)	Indicative time period for completion of the acquisition	Approximately 120 (one hundred and twenty) days
(g)	Nature of consideration - whether cash consideration or share swap and details of the same	Cash consideration
(h)	Cost of acquisition or the price at which the shares are acquired	The shares will be acquired at their net asset values for a total consideration not exceeding INR 10 lakhs (Rupees Ten Lakh).



CIN: L24241MH1988PLC097781

(i)	Percentage of shareholding / control acquired and / or number of shares acquired	20,000 (Twenty Thousand) fully paid up Equity Shares of INR 10 each of Pyxis. Further, the Company will acquire any additional securities of Pyxis allotted to Anamudi, if any, up to the date of completion of the transaction.
(j)	Brief background about the entity acquired in terms of products/line of business acquired, date of incorporation, history of last 3 years turnover, country in which the acquired entity has presence and any other significant information (in brief)	Pyxis has been incorporated on September 6, 2019. It is yet to commence business operations.



CIN: L24241MH1988PLC097781

## Annexure A2

Details of Acquisition (including agreement to acquire)

Sr. No.	Particulars	Details
(a)	Name of the target entity, details in brief such as size, turnover, etc.	Godrej Housing Finance Limited ("GHFL"), is wholly owned by Anamudi Real Estates LLP ("Anamudi"). GHFL has entered into a definitive agreement for preferential allotment of 5% of the share capital of GHFL on a fully diluted basis to an Investor. Accordingly, 95% stake of GHFL will be held by Anamudi. GHFL has recently obtained a license to operate as a Housing Finance Company and has commenced its operations.
(b)	Whether the acquisition would fall within related party transaction(s)and whether the promoter/ promoter group/ group companies have any interest in the entity being acquired? If yes, nature of interest and details thereof and whether the same is done at "arms length"	The transaction will be between Pyxis and Anamudi, which are related parties. It involves acquisition of 95% stake of GHFL by Pyxis from Anamudi.
(c)	Industry to which the entity being acquired belongs	Housing Finance Business
(d)	Objects and effects of acquisition (including but not limited to, disclosure of reasons for acquisition of target entity, if its business is outside the main line of business of the listed entity)	The Company is looking at expanding and diversifying its business activities. It believes that there is a strong potential for housing finance and non-banking finance business in our country with a decent return on investments. The housing finance business in India has been growing at a steady pace. GHFL has recently obtained a license to operate as a Housing Finance Company and has commenced its operations. Looking at the opportunity in the housing finance sector and NBFC business, it is proposed to nurture the finance business under the umbrella of the Company being the flagship company of the Group. The Company



CIN: L24241MH1988PLC097781

		· · · · · · · · · · · · · · · · · · ·
		has a long track record of business and listing and has created significant value for its stakeholders over the years. It has a strong financial track record and has the ability to leverage its financial strength for raising funds for the financial services business. Accordingly, the Company is proposing to acquire 95% stake in GHFL. The acquisition of GHFL would be subject to the approval of the Reserve Bank of India. Entering the financial services business will diversify the business of the Company and would lead to overall value creation for the stakeholders of the Company in the future.
(e)	Brief details of any governmental or regulatory approvals required for the acquisition	The proposed acquisition will be made through a subsidiary of the Company, i.e., Pyxis, subject to the approval of the Reserve Bank of India, and the approval of the Shareholders for an increase in the limit for making investments by the Company in Pyxis u/s 186 of the Companies Act, 2013 and other requisite approvals from statutory and regulatory authorities, if any.
(f)	Indicative time period for completion of the acquisition	Approximately 120 (one hundred and twenty) days subject to the approval from the Reserve Bank of India.
(g)	Nature of consideration - whether cash consideration or share swap and details of the same	Cash consideration
(h)	Cost of acquisition or the price at which the shares are acquired	The consideration for the proposed transaction is INR 347 Crore (Rupees Three Hundred Forty Seven Crore). Any additional shares of GHFL allotted to Anamudi up to the date of completion of the transaction will also be acquired by Pyxis at the same price per share at which Anamudi has acquired such shares.
(i)	Percentage of shareholding / control acquired and / or number of shares acquired	1,40,00,000 (One Crore Forty Lakh) Equity Shares of INR 10 each (Rupees Ten) and 10,70,00,000 (Ten Crore Seventy Lakh) Compulsorily Convertible Preference Shares of INR 10 each (Rupees Ten).



CIN: L24241MH1988PLC097781

(j)	Brief background about the entity	GHFL has been incorporated on October 5,
	acquired in terms of products/line of	2018. It has a presence in India. GHFL has
	business acquired, date of	obtained a license to operate as a Housing
	incorporation, history of last 3 years	Finance Company from the Reserve Bank of
	turnover, country in which the acquired	India and has commenced its business
	entity has presence and any other	operations.
	significant information (in brief)	





February 11, 2021

The Chairman The Board of Directors Godrej Industries Limited Pirojshanagar Eastern Express Highway Vikhroli (East) **Mumbai - 400 079** 

Re: Resignation from the Board

Dear Adi

As you are aware, under law, I can only be a director in 10 public companies of which not more than 7 can be listed companies and I am currently in compliance with these limits which does not permit me to accept any further Board appointments.

I am today on the Board of an unlisted company which is preparing to launch an IPO and I have been requested by the Chairman of that company to continue my association with it which I would not be able to do if I continue on the Board of Godrej Industries Limited ("GIL"). You are also aware that in any case, my term of office with GIL will come to an end on April 8, 2021 because of the age limit that GIL has adopted.

Keeping these factors in mind, I have decided to accept the request of the Chairman of that other unlisted company to continue with it even after its listing. It is with substantial thought and a very heavy heart that I have therefore decided to inform you that I wish to resign from the Board of GIL with immediate effect. I shall be grateful if you will accept this as my letter of resignation from the Board with immediate effect.

Please convey my thanks to all my colleagues on the Board for the support that I have received over the years in the discharge of my duties.

I take this opportunity to wish GIL immense success in the years ahead and to inform you that I will always be available should GIL require my assistance in any way in the future.

Yours very faithfully

Leki M. Elaria

#### CIN: L24241MH1988PLC097781

### Regd. Office: Godrej One Pirojshanagar, Eastern Express Highway, Vikhroli, Mumbai - 400 079

#### STATEMENT OF UNAUDITED FINANCIAL RESULTS FOR THE QUARTER AND NINE MONTHS ENDED DECEMBER 31, 2020

STATEMENT C	OF UNAUDITED	FINANCIAL RI	ESULTS FOR TH	IE QUARTER AN	D NINE MONT	HS ENDED DECEMBER 31, 2020					(Amou	nts in Rs. Crore)	
	Standalone Results						Consolidated Results						
	Quarter Ended		Nine Mor	nths Ended	Year Ended	Quarte		Quarter Ended		Nine Mor	nths Ended	Year Ended	
31-Dec-20	30-Sep-20	31-Dec-19	31-Dec-20	31-Dec-19	31-Mar-20	Particulars	31-Dec-20	30-Sep-20	31-Dec-19	31-Dec-20	31-Dec-19	31-Mar-20	
				Unaudited					Unaudited		Unaudited	Audited	
Unaudited	Unaudited	Unaudited	Unaudited	Restated	Audited		Unaudited	Unaudited	Restated	Unaudited	Restated	Restated	
				(Refer Note 8)					(refer note 9)		(refer note 9)	(refer note 9)	
503.70	536.83	481.62	1,307.98	1,502.64	1,968.72	Revenue from Operations	2,356.47	2,386.29	2,696.31	6,722.82	8,170.08	11,290.75	
17.22	18.75	20.69	44.63	46.84	60.93	Other Income	165.12	182.87	158.56	486.68	414.24	571.61	
520.92	555.58	502.31	1,352.61	1,549.48	2,029.65	TOTAL INCOME	2,521.59	2,569.16	2,854.87	7,209.50	8,584.32	11,862.36	
						EXPENSES							
363.68	359.36	299.21	922.38	888.75	1,187.66	a) Cost of Materials Consumed	1,461.02	1,509.67	1,666.82	4,253.06	4,876.99	6,304.58	
-	-	-	-	-	-	b) Cost of Property Development	511.83	1,773.23	129.86	2,486.39	987.46	1,487.81	
0.97	0.21	0.33	1.29	0.73	0.97	c) Purchase of Stock in Trade	189.34	204.24	138.09	554.13	455.31	527.51	
(4.16)	(25.60)	(0.75)	(37.61)	14.33	6.95	d) Changes in Inventories of Finished Goods, Work in Progress and Stock in Trade	(402.79)	(1,741.24)	108.99	(2,352.44)	(236.56)	35.72	
37.95	30.87	42.50	96.50	115.86		e) Employee Benefits Expenses	169.11	164.15	170.82	487.21	486.66	678.87	
61.77	58.31	52.01	171.71	175.59		f) Finance Costs	112.95	117.24	120.30	344.55	373.64	490.92	
18.23	17.75	17.56	53.10	50.89	68.62	g) Depreciation and Amortisation Expenses	61.51	60.80	58.98	179.58	172.71	233.84	
77.37	76.09	83.01	212.60	248.55		h) Other Expenses	335.66	342.52	323.13	965.03	1,000.53	1,445.05	
555.81	516.99	493.87	1,419.97	1,494.70	1,973.34	TOTAL EXPENSES	2,438.63	2,430.61	2,716.99	6,917.51	8,116.74	11,204.30	
(34.89)	38.59	8.44	(67.36)	54.78	56.31	Profit / (Loss) Before Exceptional Items, Share of Profit of Equity Accounted Investees and Tax	82.96	138.55	137.88	291.99	467.58	658.06	
-	1.27	-	1.27	(24.95)	(25.62)	Exceptional Items - (net) (refer note 4 and 5)	-	-	-	-	-	(9.92)	
(34.89)	39.86	8.44	(66.09)	29.83	30.69	Profit / (Loss) Before Share of Profit of Equity Accounted Investees and Tax	82.96	138.55	137.88	291.99	467.58	648.14	
-	-	-	-	-	-	Share of Profit /(Loss) of Equity Accounted Investees (net of Income Tax)	127.07	115.85	78.44	317.72	230.58	261.15	
(34.89)	39.86	8.44	(66.09)	29.83	30.69	Profit / (Loss) Before Tax	210.03	254.40	216.32	609.71	698.16	909.29	
						Tax Expenses (refer note 6 and 7)							
-	-	-	-	-	· · ·	a) Current Tax	25.77	36.68	14.11	95.06	105.21	155.36	
-	-	-	-	-	(0.05)	b) Deferred Tax	13.60	13.66	44.33	32.79	59.16	116.08	
(34.89)	39.86	8.44	(66.09)	29.83	30.81	Profit / (Loss) from continuing operations	170.66	204.06	157.88	481.86	533.79	637.85	
						Discontinued operations (refer note 4)					(27.27)	(27.27)	
-	-	-	-	-	-	(Loss) from discontinued operations	-	-	-	- 1.27	(27.27) 201.61	(27.27)	
						Exceptional Items - Gain on sale of discontinued operations (refer note 4)	-	1.27	-	1.27	201.61	200.94	
-	-	-	-	-	-	Tax Expense of discontinued operations	-	-	-	-	-	-	
-	-	-	-	-	-	Profit from discontinuing operations (after tax)	-	1.27	-	1.27	174.34	173.67	
(34.89)	39.86	8.44	(66.09)	29.83	30.81	Profit / (Loss) After Tax	170.66	205.33	157.88	483.13	708.13	811.52	
			,										
(0.05)	(0, (0)	(0.15)	(1.02)	(0.45)	(1.00)	OTHER COMPREHENSIVE INCOME / (LOSS)	(1.20)	(0.54)	(0.00)	(2.02)	(2.70)	(0.00)	
(0.05)	(0.49)	(0.15)	(1.03)	(0.45)	(1.96)	Items that will not be reclassified subsequently to Profit or Loss (net)	(1.28)	(0.64)	(0.69)	(2.03)		· · /	
-	-	-	-	-	-	Income Tax relating to items that will not be reclassified subsequently to Profit or Loss	0.42	(0.02)	0.11	0.49	0.71	1.68	
-	-	-	-	-	-	Items that will be reclassified subsequently to Profit or Loss (net)	5.54	(40.58)	19.90	(15.75)	32.69	53.00	
-	-	-	-	-	-	Income Tax relating to items that will be reclassified subsequently to Profit or Loss	-	-	-	-	-	-	
(0.05)	(0.49)	(0.15)	(1.03)	(0.45)	(1.96)	Other Comprehensive Income / (Loss) for the Period, net of Income Tax	4.68	(41.24)	19.32	(17.29)	30.62	46.59	
(34.94)	39.37	8.29	(67.12)	29.38	28.85	TOTAL COMPREHENSIVE INCOME / (LOSS)	175.34	164.09	177.20	465.84	738.75	858.11	

### CIN : L24241MH1988PLC097781

### Regd. Office: Godrej One Pirojshanagar, Eastern Express Highway, Vikhroli, Mumbai - 400 079

#### STATEMENT OF UNAUDITED FINANCIAL RESULTS FOR THE QUARTER AND NINE MONTHS ENDED DECEMBER 31, 2020

JIAILINEIT			ne Results			HS ENDED DECEMBER 31, 2020			Consolidat	ed Results	(Allou	nts in Rs. Crore)
	Quarter Ended		Nine Mo	nths Ended	Year Ended			Quarter Ended		Nine Mon	ths Ended	Year Ended
31-Dec-20	30-Sep-20	31-Dec-19	31-Dec-20	31-Dec-19	31-Mar-20	Particulars	31-Dec-20	30-Sep-20	31-Dec-19	31-Dec-20	31-Dec-19	31-Mar-20
Unaudited	Unaudited	Unaudited	Unaudited	Unaudited Restated (Refer Note 8)	Audited		Unaudited	Unaudited	Unaudited Restated (refer note 9)	Unaudited	Unaudited Restated (refer note 9)	Audited Restated (refer note 9)
(34.89) -	39.86 -	8.44	(66.09) -	29.83	30.81 -	Net Profit / (Loss) Attributable to : a) Owners of the Company b) Non-Controlling Interest Other Comprehensive Income / (Loss) Attributable to :	131.93 38.73	149.68 55.65	113.16 44.72	350.37 132.76	527.27 180.86	553.81 257.71
(0.05) -	(0.49) -	(0.15)	(1.03) -	(0.45) -		a) Owners of the Company b) Non-Controlling Interest	5.15 (0.47)	(41.24) -	19.74 (0.42)	(16.88) (0.41)	31.23 (0.61)	48.61 (2.02)
(34.94) -	39.37 -	8.29	(67.12) -	29.38 -	28.85	Total Comprehensive Income / (Loss) Attributable to : a) Owners of the Company b) Non-Controlling Interest	137.08 38.26	108.44 55.65	132.90 44.30	333.49 132.35	558.50 180.25	602.42 255.69
(34.94) -	39.37 -	8.29	(67.12)	29.38	28.85	Total Comprehensive Income / (Loss) Attributable to owners arising from: Continuing operations Discontinued operations (refer note 4)	137.08 -	107.17 1.27	132.90 -	332.22 1.27	384.16 174.34	428.75 173.67
33.65	33.65	33.65	33.65	33.65	33.65 1,596.99	Paid-up Equity Share Capital (Face value - Re. 1 per share) Reserves	33.65	33.65	33.65	33.65	33.65	33.65 5,754.68
(1.04) (1.04)	1.18 1.18	0.25 0.25	(1.96) (1.96)	0.89 0.89	0.92	Earnings per Equity Share Earnings per Equity Share for continuing operations a) Basic (Face Value of Re 1 each) b) Diluted (Face Value of Re 1 each)	3.92 3.92	4.41 4.41	3.37 3.36	10.37 10.37	10.49 10.49	11.30 11.30
-	-	-	-	-	-	Earnings per Equity Share for discontinued operations a) Basic (Face Value of Re 1 each) b) Diluted (Face Value of Re 1 each)	-	0.04 0.04	-	0.04 0.04	5.18 5.18	5.16 5.16
(1.04) (1.04)	1.18 1.18	0.25 0.25	(1.96) (1.96)	0.89 0.89	0.92 0.92	Earnings per Equity Share for continuing and discontinued operations a) Basic (Face Value of Re 1 each) b) Diluted (Face Value of Re 1 each) Capital Redemption Reserve Debenture Redemption Reserve	3.92 3.92	4.45 4.45	3.37 3.36	10.41 10.41	15.67 15.67	16.46 16.46
			1.87 0.71 0.92	1.51 0.58 1.51	0.63	Debt Equity Ratio (refer note 10 & 11) Debt Service Coverage Ratio (DSCR) (refer note 10 & 11) Interest Service Coverage Ratio (ISCR) (refer note 10 & 11)						

(Amounts in Rs. Crore)

Notes :

- 1 The above unaudited financial results which are published in accordance with Regulation 33 of the SEBI (Listing Obligations & Disclosure Requirements) Regulations, 2015 and Regulation 52(4) as per SEBI circular No. SEBI/HO/DDHS/DDHS/DDHS/CIR/P/2019/115 dated 22 October 2019 have been reviewed by the Audit Committee and approved by the Board of Directors at their meetings held on February 12, 2021. The financial results are in accordance with the Indian Accounting Standards (Ind-AS) as prescribed under section 133 of the Companies Act, 2013 read with the relevant rules thereunder. These results have been reviewed by the Statutory Auditors of the Company who have issued unmodified review reports thereon.
- 2 During the nine months ended December 31, 2020, the Company has issued 59,082 equity shares of Re. 1 each to eligible employees of the Company and its subsidiaries against the exercise of options given under Employees Stock Grant Scheme for an aggregate value of Rs 0.005 crore.
- 3 During the nine months ended December 31,2020, under the Employee Stock Grant Scheme, the Company has granted 64,440 stock grants to eligible employees of the Company and its subsidiaries. Upon vesting, as per the Scheme, equivalent number of equity shares of nominal value of Re. 1 each in the Company shall be issued to the eligible employees on exercising their grants.
- 4 (i) The Company, consequent to the approvals received from the Board of Directors on May 17, 2019 and from the shareholders on June 25, 2019 consummated the sale of Natures Basket Limited (NBL) a wholly owned subsidiary of the Company to Spencer's Retail Limited (SRL) on July 04, 2019. Consequently, considering the provisions of Share Purchase Agreement (SPA) dated 17 May 2019 between the Company, NBL and SRL, loss of Rs 24.95 crore and Rs. 25.62 crore was recorded under exceptional items in the standalone financial results for the nine months ended December 2019 and year ended March 2020 respectively. During the quarter ended September 30,2020 exceptional gain of Rs 1.27 crore is recorded due to recoveries from SRL pursuant to the SPA.

(ii) On completion of Sale Transaction of NBL, the company recognised net profit of Rs.201.61 crore and Rs.200.94 crore under exceptional items in the consolidated Financial Results during the nine months ended December 31,2019 and year ended March 2020 respectively. During the quarter ended September 30,2020 exceptional gain of Rs 1.27 crore is recorded due to recoveries from SRL pursuant to the SPA. (iii) NBL had been classified as discontinued operations in the consolidated financial results.

5 During the previous financial year, with the outbreak of COVID-19 pandemic, the business of Godrej Tyson Foods Limited, a sub-subsidiary company was adversely impacted in sales and profitability. The last few weeks of the previous financial year witnessed a sharp drop in prices as well as demand for poultry and related products on account of false rumours linking COVID-19 to poultry consumption.

This necessitated the subsidiary to take certain exceptional measures to mitigate losses on account of which inventory to the tune of Rs. 3 crore had to be destroyed and written off. The crash in prices towards end of March 2020 required the subsidiary to recognise a loss of Rs.6.92 crore in respect of fair valuation of biological assets. This total loss disclosed under exceptional item of previous financial year is Rs. 9.92 crores.

- 6 Tax expense includes provision for current income tax, tax expense for previous periods, minimum alternate tax (based on estimated average effective annual income tax rate, considering tax allowances ) and deferred tax charge / (credit). The current tax expense in the consolidated financial results includes prior period tax adjustments for the quarter and nine months ended December 31,2020 of Rs 1.35 crore and Rs 1.91 crore respectively and for year ended March 31, 2020 of Rs 0.08 crore.
- 7 A new section 115BAA was inserted in the Income Tax Act, 1961, by The Government of India on September 20, 2019 vide the Taxation Laws (Amendment) Ordinance 2019 which provides an option to companies for paying income tax at reduced rates in accordance with the provisions/conditions defined in the said section. Accordingly:

(i) One of the subsidiary company has elected to exercise the option. The said subsidiary company has recognized provision for income tax for the year ended March 31, 2020 and re-measured its deferred tax balances on the basis of the rate prescribed in the said section.

(ii) One of the subsidiary companies have decided to continue with the existing tax structure for the year / period ended March 31, 2020 / December 31, 2020.

8 The National Company Law Tribunal ("NCLT"), Mumbai bench vide its Order dated April 22, 2020 has approved the Scheme of Arrangement (Demerger) between Ensemble Holdings and Finance Limited (EHFL) and the Company. Consequent to the said Order and filing of the final certified Order with the Registrar of Companies, Maharashtra on May 14, 2020, the Scheme has become effective from the Appointed Date i.e. October 1, 2019. The Company had given effect of the Scheme in it's Standalone results for the quarter and year ended March 31, 2020 as per guidance set out in Ind AS Transition Facilitation Group (ITFG) Clarification Bulletin 14 (Issue 4). Accordingly, being a common control transaction, the results for the nine months ended December 31, 2019 had been recast to reflect the impact of the Scheme on the Standalone financial results of the Company. However, the restatement does not have any material effect on these Standalone financial results (refer below tables for impact on Standalone Financial results). As EHFL is a 100% subsidiary of the Company, there is no impact of the Scheme on the Consolidated Financial Results.

(Amounts in Rs. Crore)
Quarter ended
31-Dec-19
30.80
(0.97)
29.83
(0.45)
-
(0.45)
30.35
(0.97)
29.38

9 The National Company Law Tribunal Mumbai Bench has,vide order dated September14,2020, sanctioned a Scheme of Arrangement ('the Scheme') of Wonder Space Properties Private Limited (subsidiary of Godrej Properties Limited with effect from April 05, 2019 ) with Godrej Properties Limited. The effective date of the Scheme is April 05,2019. In accordance with the requirements of Para9(iii) of Appendix C of Ind AS 103, the consolidated financial results of the Group in respect of prior periods have been restated from effective date. Increase / (Decrease) in previous periods published numbers are as below:

			Amount Rs. in Crore	
Particulars	Quarter ended	Nine months ended	Year ended	
	31-Dec-19	31-Dec-19	31-Mar-20	
Profit before tax for the period / year attributable to				
a) Owners of the Company	-	-	0.96	
b) Non-Controlling Interest	-	-	0.99	
Profit after tax for the period / year attributable to				
a) Owners of the Company	0.60	0.99	1.63	
b) Non-Controlling Interest	0.61	1.01	1.68	
Net Worth			1.63	
Non Controlling Interest			1.68	
Total Assets			(15.83)	

10 Pursuant to SEBI Circular no. SEBI/HO/DDHS/DDHS/CIR/P/2019/115 dated 22 October 2019, the Company and its subsidiary(ies) have listed Commercial Papers on National Stock Exchange (NSE).

11 Formulae used for Calculation of Debt-Equity Ratio, DSCR and ISCR:

Debt - Equity Ratio = DEBT [Borrowings (excluding Lease Liabilities accounted as per Ind AS 116) - Cash and Bank Balance (includes FD) - Liquid Investments] / Equity

Debt Service Coverage Ratio = EBITDA / [Interest Expense (excluding Interest accounted as per Ind AS 116 and interest on other than Borrowings) + Repayment of Long Term Borrowings during the period (netted off to the extent of Long term Loans availed during the same period for the repayments)]

Interest Service Coverage Ratio = EBITDA / Interest Expense (excludes Interest accounted as per Ind AS 116 and interest on other than Borrowings)

EBITDA = Net Profit/(Loss) After Tax + Tax + Interest Expense (excludes Interest accounted as per Ind AS 116 and interest on other than Borrowings) + Depreciation and Amortisation Expenses

12 During the quarter ended September 30, 2020 the Company has issued 7,500 Unsecured Redeemable Non Convertible Debentures (NCD) of face value Rs 10 lac each and during quarter ended December 31,2020, the Company has issued 7,500 Unsecured Redeemable Non Convertible Debentures (NCD) of face value Rs 10 lac each. The total value of NCD is Rs 1500 crore. The NCD are listed on National Stock Exchange.

13 The nine months ended 31 December 2020 was an unprecedented period due to the spread of COVID-19 pandemic across the globe, adversely impacting sales performance of the Group. While the operations have resumed for manufacturing locations in compliance with Government directives since April, 2020, the Group continues to closely monitor the situation and take appropriate action, as considered necessary in due compliance with the applicable regulations. As per the Group's current assessment, no significant impact on carrying amounts of inventories, goodwill, intangible assets, trade receivables, investments and other financial assets is expected, and we continue to monitor changes in future economic conditions. The eventual outcome of the impact of the global health pandemic may be different from those estimated as on the date of approval of these financial results.

14 During the nine months ended December 31,2020, the Group has sold its equity stake in Astec Europe Sprl (subsidiary of Astec Lifescience Limited) at a consideration of Euro 1.

## 15 Consolidated Segmental Information

						(Amo	ounts in Rs. Crore)
			Quarter Ended		Nine Mor	nths Ended	Year Ended
		31-Dec-20	30-Sep-20	31-Dec-19	31-Dec-20	31-Dec-19	31-Mar-20
Sr.	Particulars			Unaudited		Unaudited	Audited
No.		Unaudited	Unaudited	Restated	Unaudited	Restated	Restated
				(refer note 9)		(refer note 9)	(refer note 9)
1	Segment Revenue						
	Chemicals	467.60	449.34	404.84	1,162.56	1,213.51	1,603.73
	Animal Feeds	783.29	762.32	1,013.00	2,293.61	2,836.67	3,717.72
	Veg Oils	375.93	422.11	357.76	1,058.77	946.38	1,093.86
	Estate and Property Development	322.50	271.51	533.22	801.09	1,669.91	3,106.68
	Finance and Investments	16.14	80.46	51.35	104.66	252.80	284.39
	Dairy	256.82	259.19	285.80	752.57	912.94	1,203.92
	Crop Protection	220.88	332.81	218.04	874.53	846.28	1,096.38
	Others	174.77	156.57	174.96	522.48	462.97	589.87
	Total	2,617.93	2,734.31	3,038.97	7,570.27	9,141.46	12,696.55
	Less : Inter Segment Revenue	96.34	165.15	184.10	360.77	557.14	834.19
	Total	2,521.59	2,569.16	2,854.87	7,209.50	8,584.32	11,862.36
2	Segment Results (Profit Before Interest and Tax)						
	Chemicals	39.62	39.25	34.81	80.12	101.66	139.59
	Animal Feeds	39.08	50.60	32.59	138.04	118.72	153.17
	Veg Oils	35.52	41.66	52.28	85.11	94.63	98.58
	Estate and Property Development	78.65	83.89	170.01	225.78	520.05	792.72
	Finance and Investments	11.64	13.72	10.35	31.06	22.11	25.89
	Dairy	6.75	4.10	(0.64)	14.12	5.61	(0.18)
	Crop Protection	35.60	74.52	38.06	194.54	182.61	230.95
	Others	6.48	2.06	(17.58)	27.98	(30.15)	(80.14)
	Total	253.34	309.80	319.88	796.75	1,015.24	1,360.58
	Less : Interest expense	112.95	117.24	120.30	344.55	373.64	490.92
	Less : Other Unallocable Expenses (net)	57.43	54.01	61.70	160.21	174.02	221.52
	Profit / (Loss) Before Share of Profit of Equity Accounted Investees and Tax from	82.96	138.55	137.88	291.99	467.58	648.14
	continuing operations						

#### GODREJ INDUSTRIES LIMITED

## 15 Consolidated Segmental Information

(Amounts in Rs. Crore)

			Quarter Ended		Nine Mo	nths Ended	Year Ended
		31-Dec-20	30-Sep-20	31-Dec-19	31-Dec-20	31-Dec-19	31-Mar-20
Sr.	Particulars			Unaudited		Unaudited	Audited
No.		Unaudited	Unaudited	Restated	Unaudited	Restated	Restated
		onduited	onducted	(refer note 9)	ondunied	(refer note 9)	(refer note 9)
				( ,		(	(
3	Segment Assets						
	Chemicals	1,490.48	1,453.44	1,416.18	1,490.48	1,416.18	1,351.98
	Animal Feeds	1,264.75	1,288.10	1,231.37	1,264.75	1,231.37	1,297.36
	Veg Oils	568.27	578.10	600.31	568.27	600.31	556.91
	Estate and Property Development	12,775.18	12,250.63	10,525.81	12,775.18	10,525.81	10,489.04
	Finance and Investments	4,695.12	4,188.91	3,447.32	4,695.12	3,447.32	3,361.54
	Dairy	781.98	761.19	777.20	781.98	777.20	806.21
	Crop Protection	1,400.58	1,467.14	1,415.03	1,400.58	1,415.03	1,340.49
	Others	535.67	531.85	619.68	535.67	619.68	536.39
	Unallocated	459.62	440.64	420.12	459.62	420.12	709.37
	Total	23,971.65	22,960.00	20,453.02	23,971.65	20,453.02	20,449.29
4	Segment Liabilities						
	Chemicals	538.47	480.37	588.75	538.47	588.75	430.41
	Animal Feeds	759.35	832.42	1,030.01	759.35	1,030.01	961.55
	Veg Oils	81.14	104.77	133.24	81.14	133.24	67.98
	Estate and Property Development	7,170.72	6,861.15	5,385.16	7,170.72	5,385.16	5,191.98
	Finance and Investments	0.85	2.45	9.54	0.85	9.54	6.54
	Dairy	310.74	292.00	305.62	310.74	305.62	334.58
	Crop Protection	549.10	678.00	564.06	549.10	564.06	463.32
	Others	222.08	237.36	226.86	222.08	226.86	250.60
	Unallocated	4,500.67	3,796.73	2,917.54	4,500.67	2,917.54	3,391.66
	Total	14,133.12	13,285.25	11,160.78	14,133.12	11,160.78	11,098.62
	Information relating to discontinued operations (refer note 3):						
	Segment Revenue (including Exceptional Items)	-	1.27	-	1.27	289.01	289.01
	Segment Results (Profit / (Loss) Before Tax)	-	1.27	-	1.27	174.34	173.67
	Segment Assets	-	-	-	-	-	-
4	Segment Liabilities	-	-	-	-	-	-

GODREJ INDUSTRIES LIMITED

(Amounts in Rs Crore)

### **Notes to Consolidated Segmental Information :**

- a) Unallocable expenditure includes general and administrative expenses and other expenses incurred on common services at the corporate level and relate to the Group as a whole.
- b) Others includes seeds business, poultry, cattle breeding and energy generation through windmills.
- c) Segment Revenue Reconciliation in terms of the measure reported to the Chief Operating Decision Maker:

			Quarter Ended		Nine Mo	nths Ended	Year Ended	
Sr. No.	Particulars	31-Dec-20	30-Sep-20	31-Dec-19	31-Dec-20	31-Dec-19	31-Mar-20	
				Unaudited		Unaudited	Audited	
		Unaudited	Unaudited	Restated	Unaudited	Restated	Restated	
				(refer note 9)		(refer note 9)	(refer note 9)	
1	Revenue from Operations	2,356.47	2,386.29	2,696.31	6,722.82	8,170.08	11,290.75	
2	Other Income	165.12	182.87	158.56	486.68	414.24	571.61	
	Total Segment Revenue	2,521.59	2,569.16	2,854.87	7,209.50	8,584.32	11,862.36	

16 In view of acquisitions and changes in the Company's / Group's shareholdings during the period/year in some of the subsidiaries, joint ventures and associates, the consolidated results for the period/year are not strictly comparable with those of the previous periods/year.



By Order of the Board For Godrej Industries Limited

NADIR BURJOR GODREJ

N. B. Godrej Managing Director DIN: 00066195

Place: Mumbai Date : February 12, 2021

**Chartered Accountants** 

14th Floor, Central B Wing and North C Wing, Nesco IT Park 4, Nesco Center, Western Express Highway, Goregaon (East), Mumbai - 400 063 Telephone: +91 22 6257 1000 Fax: +91 22 6257 1010

# Limited Review Report on Quarterly and Year to Date Unaudited Standalone Financial Results of Godrej Industries Limited under Regulation 33 of the Securities and Exchange Board of India (Listing Obligations and Disclosure Requirements) Regulations, 2015 ('SEBI Listing Regulations')

# To the Board of Directors of Godrej Industries Limited

- 1. We have reviewed the accompanying Statement of unaudited standalone financial results of Godrej Industries Limited for the quarter ended 31 December 2020 and year to date results for the period from 1 April 2020 to 31 December 2020 ("the Statement").
- 2. This Statement, which is the responsibility of the Company's management and approved by the Board of Directors, has been prepared in accordance with the recognition and measurement principles laid down in Indian Accounting Standard 34 "Interim Financial Reporting" ("Ind AS 34"), prescribed under Section 133 of the Companies Act, 2013, and other accounting principles generally accepted in India and in compliance with Regulation 33 of the SEBI Listing Regulations. Our responsibility is to issue a report on the Statement based on our review.
- 3. We conducted our review of the Statement in accordance with the Standard on Review Engagements (SRE) 2410 "*Review of Interim Financial Information Performed by the Independent Auditor of the Entity*" issued by the Institute of Chartered Accountants of India. This standard requires that we plan and perform the review to obtain moderate assurance as to whether the Statement is free of material misstatement. A review is limited primarily to inquiries of company personnel and analytical procedures applied to financial data and thus provides less assurance than an audit. We have not performed an audit and accordingly, we do not express an audit opinion.
- 4. Based on our review conducted as above, nothing has come to our attention that causes us to believe that the accompanying Statement, prepared in accordance with applicable accounting standards and other recognised accounting practices and policies has not disclosed the information required to be disclosed in terms of the SEBI Listing Regulations including the manner in which it is to be disclosed, or that it contains any material misstatement.

For **B S R & Co. LLP** *Chartered Accountants* Firm's Registration No.: 101248W/W100022

VIJAY MATHUR MATHUR <sup>Digitally signed by</sup> VUAY MATHUR Date: 2021.02.12 16:38:34 +05'30' Vijay Mathur Partner Membership No. 046476 ICAI UDIN No. 21046476AAAABP3737

Mumbai 12 February 2021

Registered Office:

Chartered Accountants

14th Floor, Central B Wing and North C Wing, Nesco IT Park 4, Nesco Center, Western Express Highway, Goregaon (East), Mumbai - 400 063 Telephone: +91 22 6257 1000 Fax: +91 22 6257 1010

Limited Review Report on Quarterly and Year to Date Unaudited Consolidated Financial Results of Godrej Industries Limited under Regulation 33 of the Securities and Exchange Board of India (Listing Obligations and Disclosure Requirements) Regulations, 2015 ('SEBI Listing Regulations')

To the Board of Directors of Godrej Industries Limited

- 1. We have reviewed the accompanying Statement of unaudited consolidated financial results of Godrej Industries Limited ("the Parent") and its subsidiaries (the Parent and its subsidiaries together referred to as "the Group"), and its share of the net profit after tax and total comprehensive income of its associates and joint ventures for the quarter ended 31 December 2020 and year to date results for the period from 1 April 2020 to 31 December 2020 ("the Statement"), being submitted by the Parent pursuant to the requirements of Regulation 33 of the SEBI (Listing Obligations and Disclosure Requirements) Regulations, 2015, as amended ('SEBI Listing Regulations').
- 2. This Statement, which is the responsibility of the Parent's management and approved by the Parent's Board of Directors, has been prepared in accordance with the recognition and measurement principles laid down in Indian Accounting Standard 34 *"Interim Financial Reporting"* ("Ind AS 34"), prescribed under Section 133 of the Companies Act, 2013, and other accounting principles generally accepted in India and in compliance with Regulation 33 of the Listing Regulations. Our responsibility is to express a conclusion on the Statement based on our review
- 3. We conducted our review of the Statement in accordance with the Standard on Review Engagements (SRE) 2410 "*Review of Interim Financial Information Performed by the Independent Auditor of the Entity*", issued by the Institute of Chartered Accountants of India. A review of interim financial information consists of making inquiries, primarily of persons responsible for financial and accounting matters, and applying analytical and other review procedures. A review is substantially less in scope than an audit conducted in accordance with Standards on Auditing and consequently does not enable us to obtain assurance that we would become aware of all significant matters that might be identified in an audit. Accordingly, we do not express an audit opinion.

We also performed procedures in accordance with the circular issued by the SEBI under Regulation 33 (8) of the Listing Regulations, to the extent applicable.

4. The Statement includes the results of the entities listed in Annexure I.

- 5. Based on our review conducted and procedures performed as stated in paragraph 3 above and based on the consideration of the review reports of the other auditors referred to in paragraph 7 below, nothing has come to our attention that causes us to believe that the accompanying Statement, prepared in accordance with the recognition and measurement principles laid down in the aforesaid Indian Accounting Standard and other accounting principles generally accepted in India, has not disclosed the information required to be disclosed in terms of Regulation 33 of the Listing Regulations, including the manner in which it is to be disclosed, or that it contains any material misstatement.
- 6. We draw attention to Note 9 of the unaudited consolidated financial results which describes the accounting for the Scheme of Amalgamation between Godrej Properties Limited ('intermediate parent company') and Wonder Space Properties Private Limited, its wholly owned subsidiary ('the Scheme' or 'the business combination'). The Scheme has been approved by the National Company Law Tribunal ('NCLT') vide its order dated 14 September 2020 and a certified copy has been filed by the intermediate parent company with the Registrar of Companies, Mumbai, Maharashtra, on 26 October 2020. The appointed date as per the NCLT approved Scheme is 5 April 2019 and as per the requirements of Appendix C to Ind AS 103 "Business Combination", the business combination has been accounted for as if it had occurred from the date of acquisition of control i.e. 5 April 2019. Accordingly, the amounts relating to the financial year ended 31 March 2020 include the impact of the business combination and the corresponding amounts for the previous quarter and year to-date period ended 31 December 2019 have been restated by the intermediate parent company after recognising the effect of the business combination as above. The aforesaid note (Note 9) also describes in detail the impact of the business combination on the unaudited consolidated financial results.

Our conclusion on the Statement is not modified in respect of the above matter.

7. We did not review the interim financial information / financial results of three subsidiaries included in the Statement, whose interim financial information / financial results reflect total revenues of Rs. 156.06 crore and Rs. 351.01 crore, total net profit after tax of Rs. 3.42 crore and Rs. 6.19 crore and total comprehensive income of Rs. 4.15 crore and Rs. 6.19 crore, for the quarter ended 31 December 2020 and for the period from 1 April 2020 to 31 December 2020, respectively, before giving effect to consolidated unaudited financial results also include the Group's share of net profit after tax of Rs. 9.15 crore and Rs. 30.99 crore and total comprehensive income of Rs. 9.15 crore and Rs. 30.99 crore for the quarter ended 31 December 2020, respectively, before consolidation adjustments, as considered in the period from 1 April 2020 to 31 December 2020, respectively, before consolidation adjustments, as considered in the period from 1 April 2020 to 31 December 2020, respectively, before consolidation adjustments, as considered in the period from 1 April 2020 to 31 December 2020, respectively, before consolidation adjustments, as considered in the Statement, in respect of one joint venture, whose interim financial information/ financial results have been reviewed by us. These interim financial information / financial results have been reviewed by other auditors whose reports have been furnished to us by the management and our conclusion on the Statement, in so far as it relates to the amounts and disclosures included in respect of these subsidiaries and joint venture, is based solely on the reports of the other auditors and the procedures performed by us as stated in paragraph 3 above.

Our conclusion on the Statement is not modified in respect of the above matter.

8. The Statement includes the interim financial information/ financial results of four subsidiaries which have not been reviewed, whose interim financial information/ financial results reflect total revenues of Rs. 2.55 crore and Rs. 6.24 crore, total net profit after tax of Rs. 0.17 crore and total net loss after tax of Rs. 3.59 crore and total comprehensive income of Rs. 0.16 crore and total comprehensive loss of Rs. 3.60 crore for the quarter ended 31 December 2020 and for the period from 1 April 2020 to 31 December 2020, respectively, before consolidation adjustments, as considered in the Statement. The Statement also includes the Group's share of net profit after tax of Rs. 0.57 crore and Rs 4.40 crore and total comprehensive income of Rs. 0.57 crore and Rs 4.40 crore and total comprehensive and total comprehensive income of Rs. 0.57 crore and Rs 4.40 crore and total comprehensive income of Rs. 0.57 crore and Rs 4.40 crore and total comprehensive income of Rs. 0.57 crore and Rs. 4.40 crore for the quarter ended 31 December 2020 and for the period from 1 April 2020 to 31 December 2020 and for the period from 1 April 2020 to 31 December 2020, respectively, before consolidation adjustments, as considered in the consolidated unaudited financial results, in respect of one associate and one joint venture, based on their interim financial information/ financial results which have not been reviewed. According to the information and explanations given to us by the management, these interim financial information / financial results are not material to the Group.

Our conclusion on the Statement is not modified in respect of the above matter.

For **B S R & Co. LLP** Chartered Accountants Firm's Registration No. 101248W/W-100022

> VIJAY MATHUR 16:37:31 +05'30'

Vijay Mathur Partner Membership Number: 046476 ICAI UDIN : 21046476AAAABQ5168

Mumbai 12 February 2021

# Annexure I

- 1. Godrej Agrovet Limited- subsidiary
  - 1.1 Godvet Agrochem Limited
  - 1.2 Astec Lifesciences Limited (including its following wholly owned subsidiaries)
    - 1.2.1 Behram Chemicals Private Limited
    - 1.2.2 Astec Europe Sprl (upto 31 August 2020)
    - 1.2.3 Comercializadora Agricola Agroastrachem Cia Ltda
  - 1.3 Creamline Dairy Products Limited
  - 1.4 Godrej Tyson Foods Limited
  - 1.5 Godrej Maxximilk Private Limited

# Joint Ventures

- 1.6 ACI Godrej Agrovet Private Limited, Bangladesh
- 1.7 Omnivore India Capital Trust

# Associate

1.8 Alrahba International Trading LLC

- 2. <u>Godrej Properties Limited Subsidiary</u>
  - 2.1 Godrej Projects Development Limited
  - 2.2 Godrej Garden City Properties Private Limited
  - 2.3 Godrej Hillside Properties Private Limited
  - 2.4 Godrej Home Developers Private Limited
  - 2.5 Godrej Prakriti Facilities Private Limited
  - 2.6 Prakritiplaza Facilities Management Private Limited
  - 2.7 Godrej Highrises Properties Private Limited
  - 2.8 Godrej Genesis Facilities Management Private Limited
  - 2.9 Citystar InfraProjects Limited
  - 2.10 Godrej Highrises Realty LLP
  - 2.11 Godrej Residency Private Limited
  - 2.12 Godrej Skyview LLP
  - 2.13 Godrej Green Properties LLP
  - 2.14 Godrej Projects (Soma) LLP
  - 2.15 Godrej Projects North LLP
  - 2.16 Godrej Athenmark LLP
  - 2.17 Godrej Properties Worldwide Inc., USA
  - 2.18 Godrej Project Developers & Properties LLP
  - 2.19 Godrej Landmark Redevelopers Private Limited
  - 2.20 Godrej City Facilities Management LLP
  - 2.21 Embellish Houses LLP (up to 10 May 2020)
  - 2.22 Godrej Florentine LLP
  - 2.23 Godrej Olympia LLP
  - 2.24 Ashank Realty Management LLP
  - 2.25 Ashank Facility Management LLP

# Annexure I (continued)

Godrej Properties Limited - Subsidiary (continued)

- 2.26 Wonder Space Properties Private Limited (merged with Godrej Properties Limited w.e.f. 5 April 2019)
- 2.27 Ceear Lifespaces Private Limited
- 2.28 Godrej Green Woods Private Limited (w.e.f. 26 May 2020)
- 2.29 Godrej Precast Construction Private Limited (w.e.f. 19 July 2020)

# **Joint Ventures**

- 2.30 Embellish Houses LLP (w.e.f. 11 May 2020)
- 2.31 Godrej Odyssey LLP
- 2.32 Godrej Realty Private Limited
- 2.33 Godrej Property Developers LLP
- 2.34 Mosiac Landmarks LLP
- 2.35 Godrej Redevelopers (Mumbai) Private Limited
- 2.36 Dream World Landmarks LLP
- 2.37 Wonder City Buildcon Private Limited
- 2.38 Oxford Realty LLP
- 2.39 Caroa Properties LLP
- 2.40 M S Ramaiah Ventures LLP
- 2.41 Oasis Landmarks LLP
- 2.42 Godrej Macbricks Private Limited
- 2.43 (formerly known as Ashank Mackbricks Private Limited)
- 2.44 Suncity Infrastructure (Mumbai) LLP
- 2.45 Godrej Skyline Developers Private Limited
- 2.46 Godrej Highview LLP
- 2.47 Godrej Greenview Housing Private Limited
- 2.48 Godrej Housing Projects LLP
- 2.49 Godrej Amitis Developers LLP
- 2.50 Wonder Projects Development Private Limited
- 2.51 AR Landcraft LLP
- 2.52 Godrej Real View Developers Private Limited
- 2.53 Pearlite Real Properties Private Limited
- 2.54 Bavdhan Realty @ Pune 21 LLP
- 2.55 Maan-Hinje Township Developers LLP
- 2.56 Manjari Housing Projects LLP
- 2.57 Godrej SSPDL Green Acres LLP
- 2.58 Prakhhyat Dwellings LLP
- 2.59 Roseberry Estate LLP
- 2.60 Godrej Projects North Star LLP
- 2.61 Godrej Developers & Properties LLP
- 2.62 Godrej Irismark LLP
- 2.63 Godrej Reserve LLP
- 2.64 Godrej Green Homes Private Limited

## Annexure I (continued) Joint Ventures *(continued)*

- 2.65 Godrej Home Constructions Private Limited
- 2.66 Manyata Industrial Parks LLP
- 2.67 Mahalunge Township Developers LLP
- 2.68 Godrej Construction Projects LLP
- 2.69 Munjal Hospitality Private Limited
- 2.70 Godrej Vestamark LLP
- 2.71 Yujya Developers Private Limited
- 2.72 Universal Metro Properties LLP
- 2.73 Madhuvan Enterprises Private Limited
- 2.74 Vivrut Developers Private Limited
- 3 Godrej International Limited– Subsidiary
- 4 Godrej International and Trading Pte Limited- Subsidiary
- 5 Ensemble Holdings & Finance Ltd. Subsidiary
- 6 Godrej One Premises Management Private Limited-Subsidiary
- 7 Godrej Industries Limited Employee Stock Option Trust-Subsidiary

## Associate

8 Godrej Consumer Products Limited and its stepdown subsidiaries

CIN: L24241MH1988PLC097781

Dated: February 12, 2021

To, **National Stock Exchange of India Limited** Exchange Plaza, Bandra - Kurla Complex, Bandra (East), Mumbai-400 051

Ref.: "GODREJIND" Debt Segment NSE: NCD- GIL23 – ISIN: INE233A08022 NCD-GIL24- ISIN: INE233A08030

# Sub.: Details of Non-Convertible Debentures and Commercial Papers - Compliance with Regulation 52(4) of the Securities and Exchange Board of India (Listing Obligations and Disclosure Requirements) Regulations, 2015

Pursuant to Regulation 52(4) of the Securities and Exchange Board of India (Listing Obligations and Disclosure Requirements) Regulations, 2015 ("Listing Regulations") read with the Circular issued by SEBI having reference no. SEBI/HO/DDHS/DDHS/CIR/P/2019/115 dated October 22, 2019, please see details as under:

Sr. No.	Particulars	Details						
A	Credit rating and change in credit rating (if any)	The latest Credit Rating in respect of the Non-Convertible Debentures and Commercial Papers (CPs) issued by the Company issued by ICRA Limited and issued by CRISIL Limited is as below:-						
		Instrument Category	CRISIL	ICRA				
		i) Non-Convertible Debenture Pro	i) Non-Convertible Debenture Programme					
		Ratings	CRISIL AA/Stable	ICRA AA/Stable				
		Amount in Rs. Crore	1,500					
		ii) Commercial Paper Programme	ii) Commercial Paper Programme					
		Ratings	CRISIL A1+	ICRA A1+				
		Amount in Rs. Crore	1,500	1,500				
В		e, in case of non-convertible debt res issued by the Company are unse		plicable as the Non-				
С	Ratios							
		Ratios	-	months ended December-2020				
		Debt/Equity Ratio*		1.87				
		Debt Service Coverage Ratio <sup>#</sup>		0.71				
		Interest Service Coverage Ratio <sup>^</sup>		0.92				
		Capital Redemption Reserve (Rs. i	n Crore)	31.46				
		Debenture Redemption Reserve		Not Applicable				



CIN: L24241MH1988PLC097781

		Net Worth (Rs. in Crore)	1,487.56			
		Net Profit After Tax (Rs. in Crore)	(66.09)			
		Earnings Per Share (Basic) (Rs.)	(1.96)			
		Earnings Per Share (Diluted) (Rs.)	(1.96)			
			(1.90)			
		* Debt - Equity Ratio = DEBT [Borrowings (exclu as per Ind AS 116) - Cash and Bank Balance (in / Equity	-			
# Debt Service Coverage Ratio = EBITDA <sup>\$</sup> / [Interest Expense Interest accounted as per Ind AS 116 and interest on other than Bor Repayment of Long Term Borrowings during the period (netted extent of Long term Loans availed during the same period for the rep						
	^ Interest Service Coverage Ratio = EBITDA <sup>\$</sup> / Interest Expense Interest accounted as per Ind AS 116 and interest on other than Bo					
		<ul> <li>\$ EBITDA = Net Profit/(Loss) After Tax + Tax + Interest Expense (excludes Interest accounted as per Ind AS 116 and interest on other than Borrowings + Depreciation and Amortisation Expenses</li> </ul>				
D	shares / repayment	the payment of interest / dividend for non-con of principal of non-convertible preference er the same has been paid or not: <b>Not Applicab</b>	shares / non-convertible debt			
E		payment of interest/ dividend of non-convertint of interest/ dividend of non-convertible pre nt of interest/ dividend of non-convertible pre Not Applicable				
F	Outstanding Redeem	able Preference Shares (quantity and value): <b>No</b>	ot Applicable			
G	Details of previous du Papers: Please refer a	e date, next due date for the payment of interes ttached <b>Annexure A</b>	st and repayment of Commercial			
Н	Details next due date for the payment of interest and repayment of Non-Convertible Debentures (NCD): Please refer attached <b>Annexure B</b>					

We request you to take the above information on your record.

Thanking you, Yours sincerely,

For Godrej Industries Limited

CLEMENT GEORGE PINTO Clement Pinto Chief Financial Officer



CIN: L24241MH1988PLC097781

### Annexure A

## Details of previous due date, next due date for the payment of interest and repayment of Commercial Papers

Sr. No.	Commercial Paper - Date of Issue	Commercial Paper Maturity date	Amount (in Rs.)	Whether paid or not due	Outstanding as on December 31, 2020 (Amount in Rs.)	No. of Units
1.	14-Oct-19	10-Jan-20	50,00,00,000	Yes	-	1,000
2.	16-Dec-19	16-Jan-20	40,00,00,000	Yes	-	800
3.	23-Oct-19	22-Jan-20	70,00,00,000	Yes	-	1,400
4.	25-Oct-19	23-Jan-20	30,00,00,000	Yes	-	600
5.	31-Oct-19	29-Jan-20	70,00,00,000	Yes	-	1,400
6.	5-Nov-19	4-Feb-20	65,00,00,000	Yes	-	1,300
7.	8-Nov-19	6-Feb-20	75,00,00,000	Yes	-	1,500
8.	14-Nov-19	12-Feb-20	75,00,00,000	Yes	-	1,500
9.	18-Nov-19	14-Feb-20	75,00,00,000	Yes	-	1,500
10.	20-Nov-19	18-Feb-20	65,00,00,000	Yes	-	1,300
11.	22-Nov-19	20-Feb-20	25,00,00,000	Yes	-	500
12.	9-Dec-19	9-Mar-20	50,00,00,000	Yes	-	1,000
13.	12-Dec-19	11-Mar-20	55,00,00,000	Yes	-	1,100
14.	19-Dec-19	19-Mar-20	75,00,00,000	Yes	-	1,500
15.	10-Jan-20	9-Apr-20	50,00,00,000	Yes	-	1,000
16.	14-Jan-20	13-Apr-20	50,00,00,000	Yes	-	1,000
17.	16-Jan-20	16-Apr-20	50,00,00,000	Yes	-	1,000
18.	22-Jan-20	20-Apr-20	70,00,00,000	Yes	-	1,400
19.	23-Jan-20	23-Apr-20	50,00,00,000	Yes	-	1,000
20.	29-Jan-20	28-Apr-20	70,00,00,000	Yes	-	1,400
21.	4-Feb-20	4-May-20	65,00,00,000	Yes	-	1,300
22.	6-Feb-20	6-May-20	75,00,00,000	Yes	-	1,500
23.	12-Feb-20	13-May-20	75,00,00,000	Yes	-	1,500
24.	14-Feb-20	14-May-20	75,00,00,000	Yes	-	1,500
25.	18-Feb-20	19-May-20	65,00,00,000	Yes	-	1,300
26.	20-Feb-20	21-May-20	30,00,00,000	Yes	-	600
27.	9-Mar-20	8-Jun-20	60,00,00,000	Yes	-	1,200
28.	11-Mar-20	10-Jun-20	60,00,00,000	Yes	-	1,200
29.	19-Mar-20	18-Jun-20	75,00,00,000	Yes	-	1,500
30.	9-Apr-20	7-Jul-20	60,00,00,000	Yes	-	1,200
31.	16-Apr-20	15-Jul-20	70,00,00,000	Yes	-	1,400
32.	20-Apr-20	20-Jul-20	75,00,00,000	Yes	-	1,500
33.	23-Apr-20	23-Jul-20	60,00,00,000	Yes	-	1,200
34.	28-Apr-20	28-Jul-20	75,00,00,000	Yes	-	1,500
35.	4-May-20	3-Aug-20	65,00,00,000	Yes	-	1,300
36.	6-May-20	5-Aug-20	75,00,00,000	Yes	-	1,500
37.	13-May-20	10-Aug-20	75,00,00,000	Yes	-	1,500
38.	14-May-20	13-Aug-20	75,00,00,000	Yes	-	1,500



CIN: L24241MH1988PLC097781

Sr. No.	Commercial Paper - Date of Issue	Commercial Paper Maturity date	Amount (in Rs.)	Whether paid or not due	Outstanding as on December 31, 2020 (Amount in Rs.)	No. of Units
39.	19-May-20	18-Aug-20	65,00,00,000	Yes	-	1,300
40.	21-May-20	20-Aug-20	30,00,00,000	Yes	-	600
41.	8-Jun-20	7-Sep-20	60,00,00,000	Yes	-	1,200
42.	10-Jun-20	9-Sep-20	60,00,00,000	Yes	-	1,200
43.	18-Jun-20	16-Sep-20	75,00,00,000	Yes	-	1,500
44.	7-Jul-20	6-Oct-20	60,00,00,000	Yes	-	1,200
45.	15-Jul-20	14-Oct-20	70,00,00,000	Yes	-	1,400
46.	20-Jul-20	19-Oct-20	75,00,00,000	Yes	-	1,500
47.	23-Jul-20	22-Oct-20	60,00,00,000	Yes	-	1,200
48.	28-Jul-20	27-Oct-20	75,00,00,000	Yes	-	1,500
49.	3-Aug-20	2-Nov-20	65,00,00,000	Yes	-	1,300
50.	5-Aug-20	4-Nov-20	75,00,00,000	Yes	-	1,500
51.	10-Aug-20	9-Nov-20	75,00,00,000	Yes	-	1,500
52.	13-Aug-20	12-Nov-20	55,00,00,000	Yes	-	1,100
53.	18-Aug-20	17-Nov-20	65,00,00,000	Yes	-	1,300
54.	20-Aug-20	19-Nov-20	50,00,00,000	Yes	-	1,000
55.	7-Sep-20	7-Dec-20	60,00,00,000	Yes	-	1,200
56.	9-Sep-20	9-Dec-20	60,00,00,000	Yes	-	1,200
57.	16-Sep-20	16-Dec-20	75,00,00,000	Yes	-	1,500
58.	6-Oct-20	5-Jan-21	60,00,00,000	Yes *	60,00,00,000	1,200
59.	14-Oct-20	12-Jan-21	70,00,00,000	Yes *	70,00,00,000	1,400
60.	19-Oct-20	18-Jan-21	75,00,00,000	Yes *	75,00,00,000	1,500
61.	22-Oct-20	21-Jan-21	60,00,00,000	Yes *	60,00,00,000	1,200
62.	27-Oct-20	25-Jan-21	75,00,00,000	Yes *	75,00,00,000	1,500
63.	2-Nov-20	1-Feb-21	65,00,00,000	Yes *	65,00,00,000	1,300
64.	4-Nov-20	3-Feb-21	75,00,00,000	Yes *	75,00,00,000	1,500
65.	9-Nov-20	8-Feb-21	75,00,00,000	Yes *	75,00,00,000	1,500
66.	12-Nov-20	11-Feb-21	55,00,00,000	Yes *	55,00,00,000	1,100
67.	17-Nov-20	16-Feb-21	65,00,00,000	Not Due	65,00,00,000	1,300
68.	19-Nov-20	18-Feb-21	50,00,00,000	Not Due	50,00,00,000	1,000
69.	7-Dec-20	8-Mar-21	60,00,00,000	Not Due	60,00,00,000	1,200
70.	9-Dec-20	10-Mar-21	60,00,00,000	Not Due	60,00,00,000	1,200
71.	16-Dec-20	17-Mar-21	75,00,00,000	Not Due	75,00,00,000	1,500
72.	21-Dec-20	28-May-21	60,00,00,000	Not Due	60,00,00,000	1,200
73.	29-Dec-20	22-Jun-21	50,00,00,000	Not Due	50,00,00,000	1,000

\*Commercial Papers stand redeemed on their respective due date as mentioned in the aforesaid table.



CIN: L24241MH1988PLC097781

### Annexure B

## Details next due date for the payment of interest and repayment of Non-Convertible Debentures (NCD)

Non-Convertible Debentures- ISIN- INE233A08022

Nature of Payment	Date of Payment	Amount (Rs. Crore)
Interest	16-07-2021	46.80
Interest	15-07-2022	46.67
Interest	14-07-2023	46.67
Principal	14-07-2023	750.00

### Non-Convertible Debentures- ISIN- INE233A08030

Nature of Payment	Date of Payment	Amount (Rs. Crore)
Interest	28-10-2021	48.23
Interest	28-10-2022	48.23
Interest	27-10-2023	48.09
Interest	26-04-2024	23.98
Principal	26-04-2024	750.00



CIN: L24241MH1988PLC097781

Dated: February 12, 2021

To, **BSE Limited** P. J. Towers, Dalal Street, Fort Mumbai – 400 001 To, **National Stock Exchange of India Limited** Exchange Plaza, Bandra - Kurla Complex, Bandra (East), Mumbai-400 051

Ref.: BSE Scrip Code No. "500164"

Ref.: "GODREJIND" Debt Segment NSE: NCD- GIL23 –ISIN: INE233A08022 NCD-GIL24- ISIN: INE233A08030

## Sub.: Performance Update

The Board of Directors at its Meeting held today, i.e. on February 12, 2021 have approved the Unaudited Financial Results (Standalone and Consolidated) for the Quarter and Nine Months ended December 31, 2020. We enclose herewith the performance update of the Financial Results.

Kindly take the same on your record.

Thanking you,


Yours sincerely,

For Godrej Industries Limited

TEJAL VIRENDRA ARIWALA Tejal Jariwala Company Secretary & Compliance Officer (FCS 9817)

Encl.: A/a







Performance Update - Q3 & 9M FY 2020-21

FEB 12, 2021

# DISCLAIMER

"Some of the statements in this communication may be 'forward looking statements' within the meaning of applicable laws and regulations. Actual results might differ substantially or materially from those expressed or implied. Important developments that could affect the Company's operations include changes in industry structure, significant changes in political and economic environment in India and overseas, tax laws, import duties, litigation and labour relations."

# **PRESENTATION FLOW**

- Results
  - Financial Highlights Consolidated
  - Segment Performance
- Business Performance
  - Performance highlights including Subsidiaries and Associates
- Other information

# FINANCIAL HIGHLIGHTS – CONSOLIDATED

# **FINANCIAL HIGHLIGHTS - CONSOLIDATED**

Particulars (₹crore)	Q3 FY 2020-21	Q3 FY 2019-20	% Growth	9M FY 2020-21	9M FY 2019-20	% Growth
Total Income	2,522	2,855	(12%)	7,210	8,584	(16%)
PBDIT *	384	396	(3%)	1,134	1,245	(9%)
Depreciation	62	59		180	173	
PBIT*	323	337	(4%)	954	1,072	(11%)
Interest	113	120		345	374	
<b>Net Profit</b> *# (Continuing Operations)	132	113	17%	349	353	(1%)

\* Including share of profit in associates ;

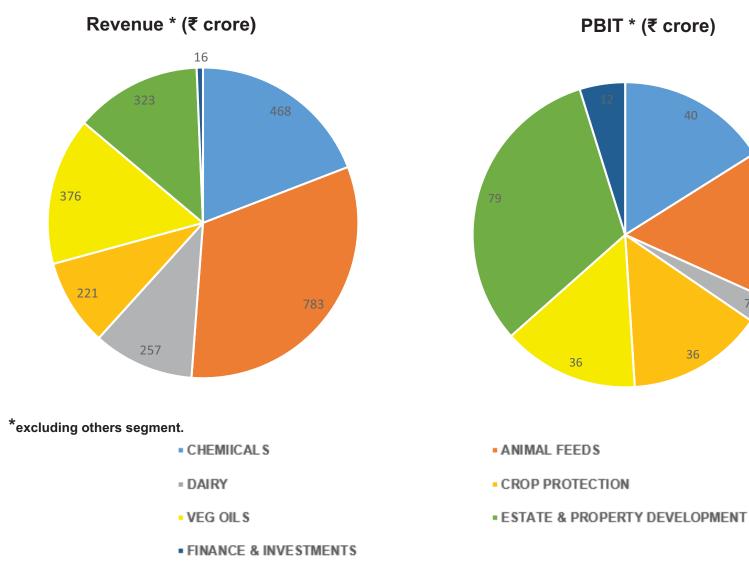
# With share of profit in associate companies, post reduction of non-controlling interest.

Net Profit	1 174	
(Discontinuing operations)		

5 Godrej Industries Limited I Q3 & 9m FY 2020-21 | Performance Update | Feb 12,2021

### **CONSOLIDATED RESULTS – SEGMENT PERFORMANCE**

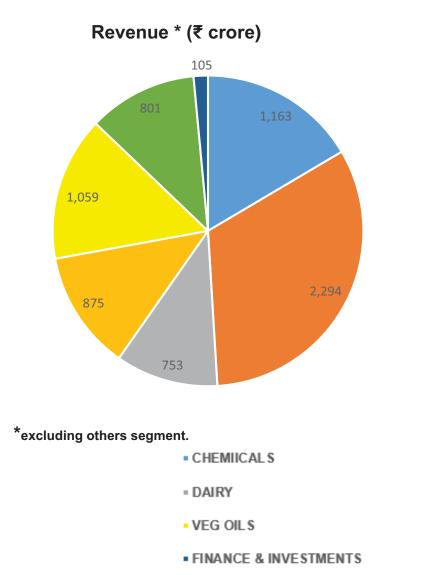
### **SEGMENT-WISE CONTRIBUTION TO FINANCIALS:** Q3 FY 2020-21

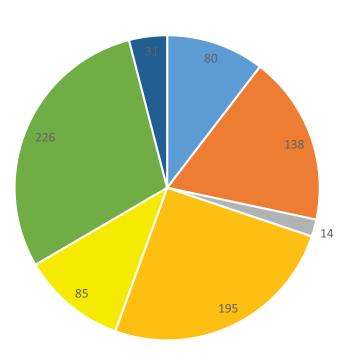


36

7 Godrej Industries Limited I Q3 & 9m FY 2020-21 | Performance Update | Feb 12,2021

# SEGMENT-WISE CONTRIBUTION TO FINANCIALS: 9M FY 2020-21





PBIT \* (₹ crore)

- ANIMAL FEEDS
- CROP PROTECTION
- ESTATE & PROPERTY DEVELOPMENT

**BUSINESS PERFORMANCE: Performance Highlights** incl. subsidiaries, JVs and Associates

# **C**ONSUMER (GCPL)

### **Business and Financial Highlights for Q3 FY2020-21:**

- Consolidated sales grew by 10% year-on-year.
- Consolidated EBITDA grew by 13% year-on-year.
- Consolidated net profit grew by 17% year-on-year.
- Category Review
  - **Household Insecticides** –Household Insecticides grew by 7%, delivered strong growth in aerosols, electric formats and non-mosquito portfolio, but a soft performance in burning formats and personal repellents
  - **Soaps** Soaps delivered a second consecutive quarter of double-digit sales growth of 15%. New launches in Health are scaling up well
  - **Hair Colours** Hair Colours recorded a sharp recovery with growth of 14%, driven by an uptick in overall category growth. Godrej Expert Rich Crème continues to perform well by leveraging Do-It-Yourself (DIY) trends and key influencer partnerships.





### Financial Highlights for Q3 & 9M 2020-21

Product Portfolio Q3 FY 2020-21

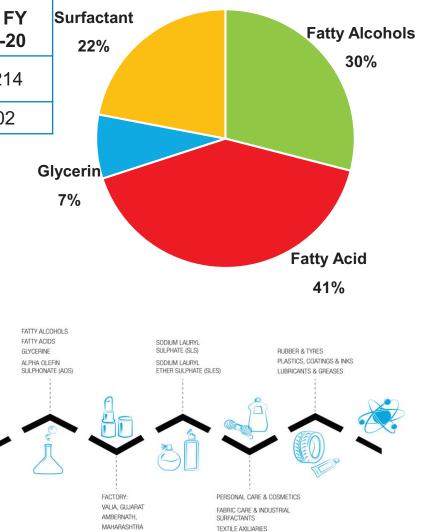
₹ crore	Q3 FY 20-21	Q3FY 19-20	9M FY 20-21	9M FY 19-20	Sur 2
Revenue	468	405	1,163	1,214	
PBIT	40	35	80	102	1

- PBIT for Q3 FY21 increased by 14% as compared to Q3 FY20
- Revenues for Q3 FY21 increased by 16% as compared to Q3 FY20



Our Valia(Gujarat) Factory won the FGI Award "Excellence in Pollution Management & sustainable Practices".

11 Godrej Industries Limited I Q3 & 9m FY 2020-21 | Performance Update | Feb 12,2021



# **REAL ESTATE**

### Godrej Properties Limited (GPL) - Consolidated Financial Highlights:

₹ crore	Q3 FY21	Q3 FY20	9M FY21	9M FY20
Total Income	306	491	709	1,569
Net Profit after tax	14	47	2	168

### Business & Sales Highlights for Q3 FY 2020-21

- Q3 FY21 witnessed total booking value growth of 25% to ₹ 1,488 crore and total booking volume growth of 51% to 2.40 million sq. ft.
- Added 2 new projects with saleable area of ~4.1 million sq. ft. in Q3 FY21
- Delivered ~1.3 million sq. ft. across 2 cities in Q3 FY21
- Ranked #1 amongst listed global residential developers by the Global Real Estate Sustainability Benchmark (GRESB) in the 2020 GRESB Real Estate Assessment report
- Received 19 awards in Q3 FY21

# **A**GRI **B**USINESS

### Godrej Agrovet Limited (GAVL) - Consolidated Financial Highlights

₹ crore	Q3 FY21	Q3 FY20	9M FY21	9M FY20
Total Income	1,539	1,792	4,834	5,367
Net Profit after tax	62	52	257	232

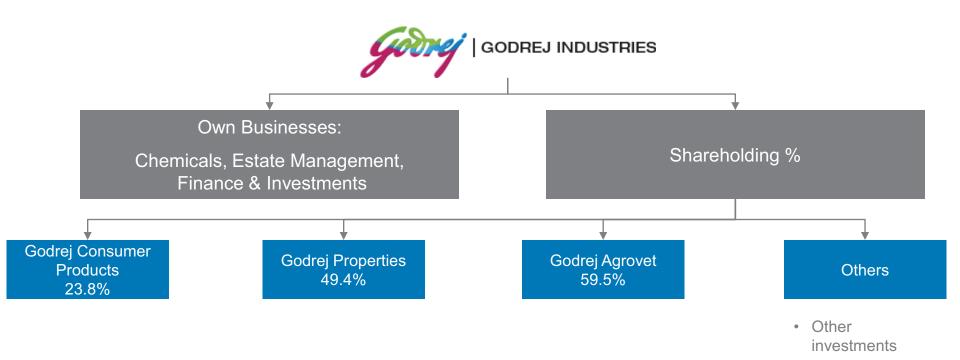
- Animal Feed: For Q3 FY21, segment result have posted growth of 9.1% supported by favorable input prices.
- Vegetable Oil White-fly attack has impacted the palm oil plantation in the current quarter. As a result, segment revenues and segment results declined by 16.6% and 30.0%, respectively in Q3FY21 as compared to corresponding quarter of the previous year.
- **Crop Protection Business:** In Q3FY21, Consolidated segment revenue remained flat however segment results for the quarter declined by 6% over the corresponding quarter of the previous year.
- Dairy: In Q3FY21 sales declined by 10.1% due to low institutional demand and low out-of-home consumption.



**OTHER INFORMATION** 

# **GODREJ INDUSTRIES LIMITED**

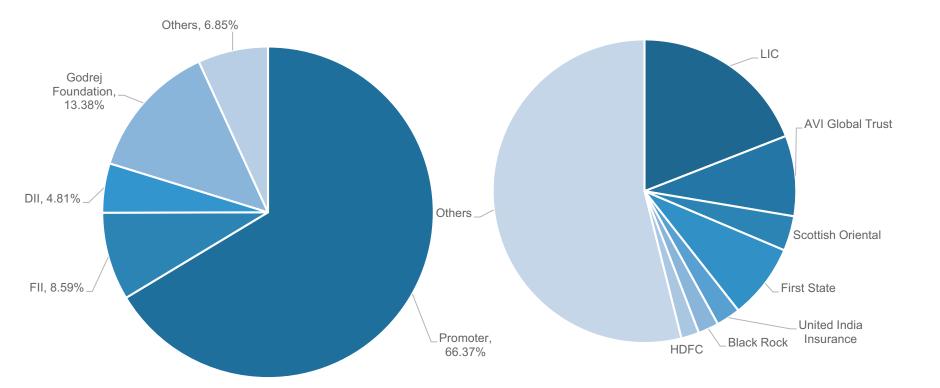
### **CORPORATE STRUCTURE**



### SIGNIFICANT APPRECIATION IN INVESTMENT VALUE

Company	Business	Holding (%)	Investment at cost (₹ crore)	Market Value ^ of investment (₹ crore)
Godrej Consumer Products (GCPL)	FMCG, Personal and Household Care products	23.8%	1,366	17,972
Godrej Properties (GPL)	Real Estate and Property Development	49.4%	763	17,810
Godrej Agrovet	Animal Feed, Agri- inputs, Poultry, Dairy & Oil Palm	59.5%	470	6,111
Godrej International	International Trading	100%	15	
Godrej International & Trading	International Trading & Investments	100%	4	
Others			21	
	Total		2,639	

## **SHAREHOLDING PATTERN AS ON DEC 31, 2020**



#### Major Institutional Investors



#### THANK YOU FOR YOUR TIME AND CONSIDERATION